TRANSPARENCY INTERNATIONAL the global coalition against corruption

Transparency International is a global movement with one vision: a world in which government, business, civil society and the daily lives of people are free of corruption. Through more than 100 chapters worldwide and an international secretariat in Berlin, we are leading the fight against corruption to turn this vision into reality.

www.transparency.org

This work is licensed under CC BY-ND 4.0 Transparency International 2019.

ISBN: 978-3-96076-084-9 Printed on 100% recycled paper.

Every effort has been made to verify the accuracy of the information contained in this report. All information was believed to be correct as of January 2019. Nevertheless, Transparency International cannot accept responsibility for the consequences of its use for other purposes or in other contexts.

Generous support for the Corruption Perceptions Index 2018 is provided by EY.

# CORRUPTION PERCEPTIONS INDEX 2018

The 2018 Corruption Perceptions Index, published by Transparency International, measures the perceived levels of public sector corruption in 180 countries and territories. Drawing on 13 surveys of businesspeople and expert assessments, the index scores on a scale of zero (highly corrupt) to 100 (very clean).

The results paint a sadly familiar picture: more than **two-thirds of countries score below 50**, while the average score is just 43. Perhaps most disturbing is that **the vast majority of countries assessed have made little to no progress**. Only 20 have made significant progress in recent years.

As long as corruption continues to go largely unchecked, democracy is under threat around the world.

"Corruption chips away at democracy to produce a vicious cycle, where corruption undermines democratic institutions and, in turn, weak institutions are less able to control corruption," said Patricia Moreira, managing director of Transparency International. "With many democratic institutions under threat across the globe – often by leaders with authoritarian or populist tendencies – we need to do more to strengthen checks and balances and protect citizens' rights."

Recent anti-corruption protests from Mongolia to Romania to Guatemala have made clear the public's outrage with politicians' abuse of office and attempts to limit their own accountability. Voters' frustration with corruption has also reshaped the politics of several countries in the past few years. The leaders riding waves of discontent to positions of power must pay more than lip-service to anti-corruption; it should enter the DNA of their policies and reforms.

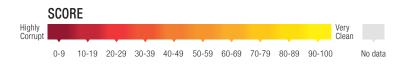
#cpi2018

www.transparency.org/cpi

#### 180 COUNTRIES. 180 SCORES.

# HOW DOES YOUR COUNTRY MEASURE UP?

The perceived levels of public sector corruption in 180 countries/territories around the world.



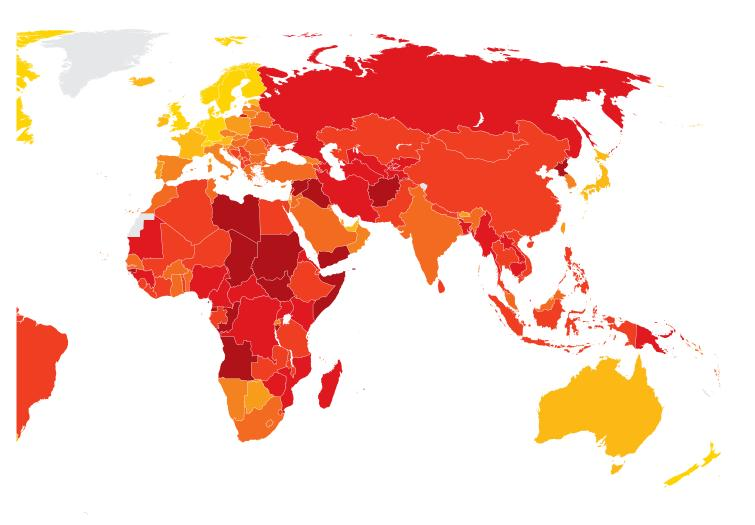


# GLOBAL ANALYSIS

SCORE	COUNTRY/TERRITORY	RANK
88	Denmark	1
87	New Zealand	2
85	Finland	3
85	Singapore	3
85	Sweden	3
85	Switzerland	3
84	Norway	7
82	Netherlands	8
81	Canada	9
81	Luxembourg	9
80	Germany	11
80	United Kingdom	11
77	Australia	13
76	Austria	14
76	Hong Kong	14
76	Iceland	14
75	Belgium	17
73	Estonia	18
73	Ireland	18
73	Japan	18
72	France	21
71	United States	22
70	United Arab Emirates	23
70	Uruguay	23
68	Barbados	25

68	Bhutan	25
67	Chile	27
66	Seychelles	28
65	Bahamas	29
64	Portugal	30
63	Brunei Darussalam	31
63	Taiwan	31
62	Qatar	33
61	Botswana	34
61	Israel	34
60	Poland	36
60	Slovenia	36
59	Cyprus	38
59	Czech Republic	38
59	Lithuania	38
58	Georgia	41
58	Latvia	41
58	Saint Vincent and the Grenadines	41
58	Spain	41
57	Cabo Verde	45
57	Dominica	45
57	Korea, South	45
56	Costa Rica	48
56	Rwanda	48
55	Saint Lucia	50
54	Malta	51

53	Namibia	52
52	Grenada	53
52	Italy	53
52	Oman	53
51	Mauritius	56
50	Slovakia	57
49	Jordan	58
49	Saudi Arabia	58
48	Croatia	60
47	Cuba	61
47	Malaysia	61
47	Romania	61
46	Hungary	64
46	Sao Tome and Principe	64
46	Vanuatu	64
45	Greece	67
45	Montenegro	67
45	Senegal	67
44	Belarus	70
44	Jamaica	70
44	Solomon Islands	70
43	Morocco	73
43	South Africa	73
43	Suriname	73
43	Tunisia	73
42	Bulgaria	77
41	Burkina Faso	78



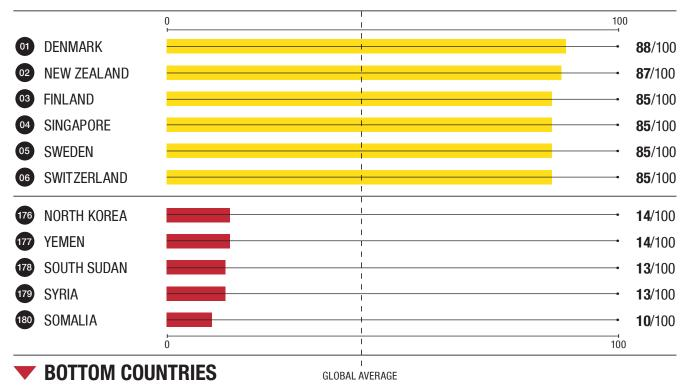
41	Ghana	78
41	India	78
41	Kuwait	78
41	Lesotho	78
41	Trinidad and Tobago	78
41	Turkey	78
40	Argentina	85
40	Benin	85
39	China	87
39	Serbia	87
38	Bosnia and Herzegovina	89
38	Indonesia	89
38	Sri Lanka	89
38	Swaziland	89
37	Gambia	93
37	Guyana	93
37	Kosovo	93
37	Macedonia	93
37	Mongolia	93
37	Panama	93
36	Albania	99
36	Bahrain	99
36	Colombia	99
36	Philippines	99
36	Tanzania	99
36	Thailand	99

35	Algeria	105
35	Armenia	105
35	Brazil	105
35	Côte d'Ivoire	105
35	Egypt	105
35 35 35	El Salvador	105
35	Peru	105
35	Timor-Leste	105
35	Zambia	105
34	Ecuador	114
34	Ethiopia	114
34	Niger	114
33	Moldova	117
33 33 32 32 32 32	Pakistan	117
33	Vietnam	117
32	Liberia	120
32	Malawi	120
32	Mali	120
32	Ukraine	120
31	Djibouti	124
31	Gabon	124
31	Kazakhstan	124
31 31	Maldives	124
31	Nepal	124
30	Dominican Republic	129
30	Sierra Leone	129
30	Togo	129

29	Bolivia	132
29	Honduras	132
29	Kyrgyzstan	132
29	Laos	132
29	Myanmar	132
29	Paraguay	132
28	Guinea	138
28	Iran	138
28	Lebanon	138
28	Mexico	138
28	Papua New Guinea	138
28	Russia	138
27	Comoros	144
27	Guatemala	144
27	Kenya	144
27	Mauritania	144
27	Nigeria	144
26	Bangladesh	149
26	Central African Republic	149
26	Uganda	149
25	Azerbaijan	152
25	Cameroon	152
25	Madagascar	152
25	Nicaragua	152
25	Tajikistan	152
24	Eritrea	157

23	Mozambique	158
23	Uzbekistan	158
22	Zimbabwe	160
20	Cambodia	161
20	Democratic Republic of the Congo	161
20	Haiti	161
20	Turkmenistan	161
19	Angola	165
19	Chad	165
19	Congo	165
18	Iraq	168
18	Venezuela	168
17	Burundi	170
17	Libya	170
16	Afghanistan	172
16	Equatorial Guinea	172
16	Guinea Bissau	172
16	Sudan	172
14	Korea, North	176
14	Yemen	176
13	South Sudan	178
13	Syria	178
10	Somalia	180

#### TOP COUNTRIES



**HIGHEST SCORING REGION** 

#### WESTERN EUROPE & EUROPEAN UNION

66/100

AVERAGE REGIONAL SCORE



**SINCE 2017** 

**LOWEST SCORING REGION** 

#### SUB-SAHARAN AFRICA

32/100

AVERAGE REGIONAL SCORE



**SINCE 2017** 

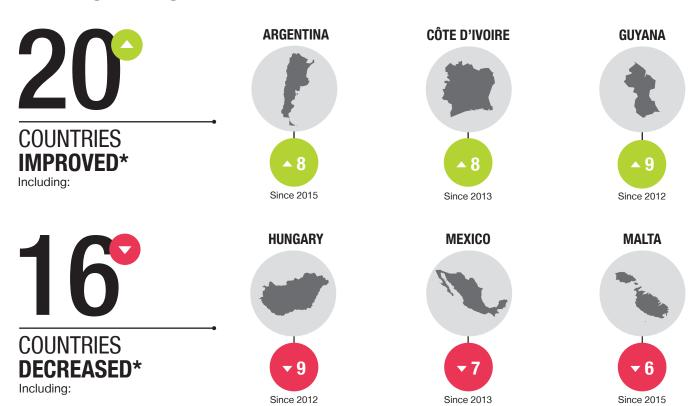
**2/3** OF COUNTRIES SCORE BELOW

THE **AVERAGE**COUNTRY SCORE IS

**50**/100

43/100

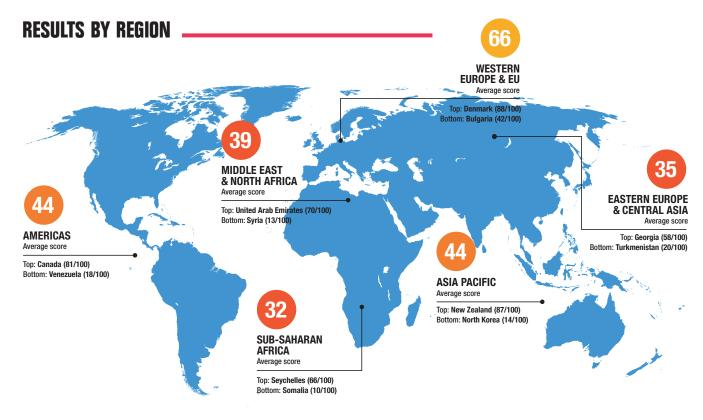
#### IN THE LAST 7 YEARS: \_





#### THE REMAINING COUNTRIES MADE LITTLE OR NO PROGRESS IN THE FIGHT AGAINST CORRUPTION IN RECENT YEARS

\*Statistically significant



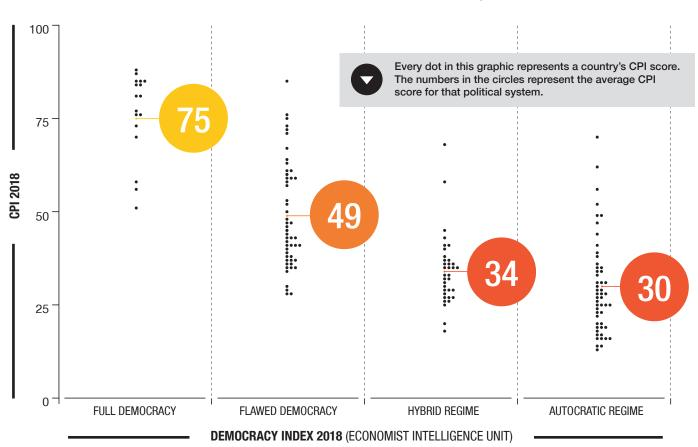
#### CORRUPTION AND THE CRISIS OF DEMOCRACY

"Our research makes a clear link between having a healthy democracy and successfully fighting public sector corruption. Corruption is much more likely to flourish where democratic foundations are weak and, as we have seen in many countries, where undemocratic and populist politicians can use it to their advantage."

Delia Ferreira Rubio, chair of Transparency International

#### CORRUPTION UNDERMINES DEMOCRACY

Beating corruption is crucial to healthy democracy. There are **no democracies that score below 50** on the CPI. Similarly, very few countries that have autocratic characteristics score higher than 50.



The following countries have experienced a decline in both the health of their democracies\* and control of corruption:

\* From Freedom House

**TURKEY** 

46/100

**HUNGARY** 

**41**<sub>/100</sub>

CHANGE IN DEMOCRACY RATING 2012-2018

CHANGE IN CPI SCORE 2012-2018 CHANGE IN
DEMOCRACY RATING
2012-2018

CHANGE IN CPI SCORE 2012-2018

### REGIONAL ANALYSIS

#### **AMERICAS**

44/100

AVERAGE SCORE

\_\_\_\_/ |

OUUIL	COUNTRY/TERRITORY	RANK
81	Canada	9
71	United States	22
70	Uruguay	23
68	Barbados	25
67	Chile	27
65	Bahamas	29
58	Saint Vincent and the Grenadines	41
57	Dominica	45
56	Costa Rica	48
55	Saint Lucia	50
52	Grenada	53
47	Cuba	61
44	Jamaica	70
43	Suriname	73
41	Trinidad and Tobago	78
40	Argentina	85

37	Guyana	93
37	Panama	93
36	Colombia	99
35	Brazil	105
35	El Salvador	105
35	Peru	105
34	Ecuador	114
30	Dominican Republic	129
29	Bolivia	132
29	Honduras	132
29	Paraguay	132
28	Mexico	138
27	Guatemala	144
25	Nicaragua	152
20	Haiti	161
18	Venezuela	168



The Americas region continues to fail in making any serious inroads against corruption. Populist leaders are transforming politics across the region, raising red flags through their treatment of the media, civil society and democratic institutions, all of which risk becoming **less able to act as checks and balances** 

against corruption.

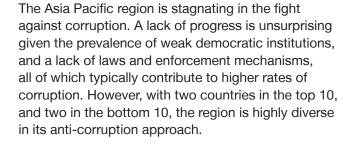


#### **COUNTRIES TO WATCH**

The United States (US) dropped four points since last year to earn its lowest score on the CPI in seven years. This decline comes at a time when the US is experiencing threats to its system of checks and balances as well as an erosion of ethical norms at the highest levels of power.

#### **ASIA PACIFIC**

AVERAGE SCORE



VERAGE SCORE	SCORE	COUNTRY/TERRITORY	RANK	38	Sri Lanka	89
	87	New Zealand	2	37	Mongolia	93
	85	Singapore	3	36	Philippines	99
	77	Australia	13	36	Thailand	99
	76	Hong Kong	14	35	Timor-Leste	105
	73	Japan	18	33	Pakistan	117
	68	Bhutan	25	33	Vietnam	117
	63	Brunei Darussalam	31	31	Maldives	124
	63	Taiwan	31	31	Nepal	124
	57	Korea, South	45	29	Laos	132
	47	Malaysia	61	29	Myanmar	132
	46	Vanuatu	64	28	Papua New Guinea	138
	44	Solomon Islands	70	26	Bangladesh	149
	41	India	78	20	Cambodia	161
	39	China	87	16	Afghanistan	172
	38	Indonesia	89	14	Korea, North	176
	A STATE OF THE STA					



#### **COUNTRIES TO WATCH**

Massive public mobilisation against corruption and voter turnout resulted in new governments and anti-corruption reforms in India, Malaysia, the Maldives, and Pakistan. Despite these encouraging developments, we are yet to see how they translate into solid action, especially when it comes to combatting elusive forms of grand corruption.

#### **EASTERN EUROPE** & CENTRAL ASIA

35/100

**AVERAGE SCORE** 

Eastern Europe and Central Asia is the second lowest scoring region in the index, head of Sub-Saharan Africa. With nearly every country scoring 45 or less out of 100, there has been very little progress in combatting corruption. A general lack of political will, weak institutions and few political rights create an environment where corruption flourishes with little opposition.





#### **COUNTRIES TO WATCH**

Armenia is expected to begin enacting anticorruption reforms in 2019. Judicial reform should be at the top of the priority list; a proper separation of powers, as well as the appropriate checks and balances, will go a long way to ensuring these reforms are a success. The role of civil society is also crucial.

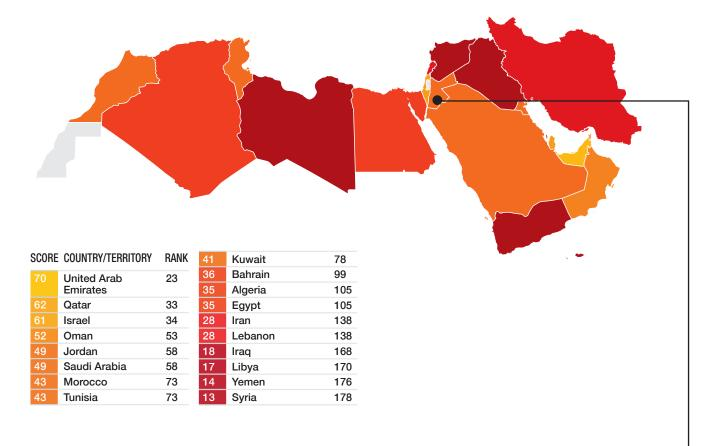
SCORE	COUNTRY/TERRITORY	RANK
58	Georgia	41
45	Montenegro	67
44	Belarus	70
41	Turkey	78
39	Serbia	87
38	Bosnia and Herzegovina	89
37	Kosovo	93
37	Macedonia	93
36	Albania	99
35	Armenia	105
33	Moldova	117
32	Ukraine	120
31	Kazakhstan	124
29	Kyrgyzstan	132
28	Russia	138
25	Azerbaijan	152
25	Tajikistan	152
23	Uzbekistan	158
20	Turkmenistan	161

## MIDDLE EAST & NORTHERN AFRICA

39/100

**AVERAGE SCORE** 

The fight against corruption in the Middle East and Northern Africa remains grim. In a region where civil liberties continue to be under repressive state control and the social contract between states and their citizens has been broken for decades, it is no surprise that corruption remains stubbornly high. Leaders need to strengthen checks and balances, support citizens' rights and deliver on anti-corruption commitments.





#### **COUNTRIES TO WATCH**

In Jordan, citizen protests helped unseat the prime minister, but the new government has yet to fulfil its anti-corruption commitments. Another challenge is the presence of influential actors blocking government attempts to advance anti-corruption. Looking ahead, the government should ensure financial and administrative independence of public institutions, and protect civil society and free speech.

#### SUB-SAHARAN AFRICA

# 32/100

#### **AVERAGE SCORE**

Sub-Saharan Africa is the lowest scoring region on the index, and has failed to translate its anti-corruption commitments into any real progress. A region with stark political and socio-economic contrasts and longstanding challenges, many of its countries struggle with ineffective institutions and weak democratic values, which threaten anti-corruption efforts.

SCORE	COUNTRY/TERRITORY	RANK
66	Seychelles	28
61	Botswana	34
57	Cabo Verde	45
56	Rwanda	48
53	Namibia	52
51	Mauritius	56
46	Sao Tome and Principe	64
45	Senegal	67
43	South Africa	73
41	Burkina Faso	78
41	Ghana	78
41	Lesotho	78

40	Benin	85
38	Swaziland	89
37	Gambia	93
36	Tanzania	99
35	Côte d'Ivoire	105
35	Zambia	105
34	Ethiopia	114
34	Niger	114
32	Liberia	120
32	Malawi	120
32	Mali	120
31	Djibouti	124
31	Gabon	124
30	Sierra Leone	129

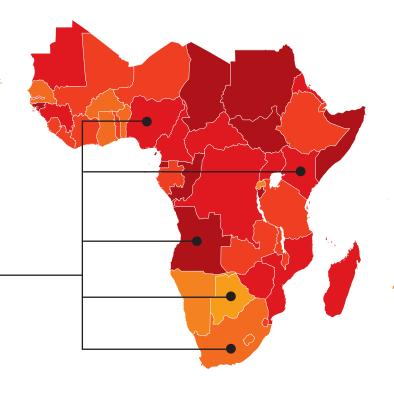
30	Togo	129
28	Guinea	138
27	Comoros	144
27	Kenya	144
27	Mauritania	144
27	Nigeria	144
26	Central African Republic	149
20.00	Uganda	149
26	Oganua	149
26 25	Cameroon	152
	•	
25	Cameroon	152
25 25	Cameroon Madagascar	152 152
25 25 24	Cameroon Madagascar Eritrea	152 152 157

20	Democratic Republic of the Congo	161
19	Angola	165
19	Chad	165
19	Congo	165
17	Burundi	170
16	Equatorial Guinea	172
16	Guinea Bissau	172
16	Sudan	172
13	South Sudan	178
10	Somalia	180

#### 0

#### **COUNTRIES TO WATCH**

Despite stagnation across the region, there are some promising political developments, particularly in Angola, Botswana, Kenya, Nigeria and South Africa. In South Africa, citizen engagement and various official inquiries into corruption abuses are positive steps, while new leadership in Angola provides hope for anti-corruption reforms.



## WESTERN EUROPE & EU

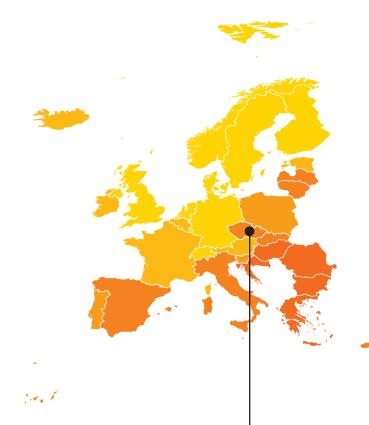
## 66/100

**AVERAGE SCORE** 

While Western Europe and the European Union are doing better than other parts of the globe, they still have a long way to go to tackle corruption effectively. A lack of prioritising anti-corruption reforms alongside rising populist rhetoric combine with weakening democratic institutions in many countries to make a strong case for renewed efforts.

88         Denmark         1           85         Finland         3           85         Sweden         3           85         Switzerland         3           84         Norway         7	Nk
85         Sweden         3           85         Switzerland         3	
85 Switzerland 3	
84 Norway 7	
82 Netherlands 8	
81 Luxembourg 9	
80 Germany 11	
80 United Kingdom 11	
76 Austria 14	
76 Iceland 14	
75 Belgium 17	
73 Estonia 18	
73 Ireland 18	
72 France 21	

64	Portugal	30
60	Poland	36
60	Slovenia	36
59	Cyprus	38
59	Czech Republic	38
59	Lithuania	38
58	Latvia	41
58	Spain	41
54	Malta	51
52	Italy	53
50	Slovakia	57
48	Croatia	60
47	Romania	61
46	Hungary	64
45	Greece	67
42	Bulgaria	77





#### **COUNTRIES TO WATCH**

The Czech Republic has been steadily improving its CPI score since 2014, but events in the past year suggest gains may be fragile. The prime minister has been found guilty of conflict of interest in relation to his media holdings. He has also been accused of conflict of interest over connections to a company which has received millions of euros in EU subsidies.

# CREATE CHANGE WITH US

#### **ENGAGE**

How do you feel about your country's place in the Corruption Perceptions Index? Follow us, share your views and discuss corruption with people from around the world on social media.

facebook.com/TransparencyInternational/ twitter.com/anticorruption/ linkedin.com/company/transparency-international/ instagram.com/Transparency\_International/ youtube.com/user/TransparencyIntl/

#### **LEARN**

Visit our website to learn more about our work in more than 100 countries and sign up for the latest news in the fight against corruption.

transparency.org

#### **DONATE**

Your donation will help us provide support to thousands of victims of corruption, develop new tools and research and hold governments and businesses to their promises. We want to build a fairer, more just world. With your help, we can.

transparency.org/donate



Transparency International International Secretariat Alt-Moabit 96, 10559 Berlin, Germany

Phone: +49 30 34 38 200 Fax: +49 30 34 70 39 12

ti@transparency.org www.transparency.org

Blog: voices.transparency.org Facebook: /transparencyinternational Twitter: @anticorruption